## **Evenda**



## Standard hand control





Press and hold for chair position

Return the mattress platform to a flat and level position



Raise/lower the mattress platform



Raise/lower the backrest



Raise/lower the thigh section



Flatten the mattress platform and lower the bed



Function LED indicator

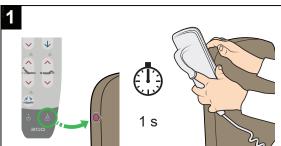


Power indicator



Lockout indicator and magnetic sensor area

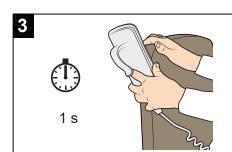
## **Temporary unlock**



Hold the magnetic sensor over a magnet for 1 second.



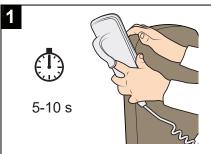
All LEDs are flashing. Use the functions as needed.



To exit, hold the magnetic sensor over a magnet for 1 second.

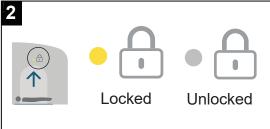
## Setting lockout configuration





Hold the magnetic sensor over a magnet for 5 to 10 seconds until there is a beep.

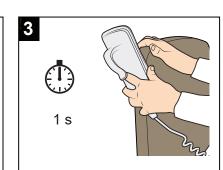




Press the function buttons to lock or unlock each function.

LED on = function locked

LED off = function unlocked



To exit, hold the magnetic sensor over magnet for 1 second.